

## **Our History**





March 2002

A simple idea born from personal experience...



Disabled people in the UK

4.5
million
Carers in the UK

Good Accessibility

Important for older people and parents



45%

Of people aged 65+ have a disability

> £2/4 billion

Estimation of the Purple Pound



18 million





## **Our Partners**

















Manage expectation
Inthroughinfter to ation
the physical space

## Information

How can a disabled person find out about a space before they use it?

## Welcome

How is a disabled person supported on arrival?

## Space

How can the space be more inclusive?






The support as

people arrive



'Over 3 quarters of disabled people haven't visited somewhere they wanted to go because they could not find the information they needed.'





## **Accessibility Information**









**Factual** 



**User Driven** 

## **Accessibility Information**











**Quality Assured** 







































About

Blog

Contact

Log in

Sign Up

Accessibility

# Recite or accessible places to go

I'm looking for...

Try searching for restaurants, hotels, cinemas, universities

Near to...

Place, town or postcode

Search

Search for Restaurants, Hotels, Cinemas etc. Add a town, postcode or location to scope your search.


#### I'm looking for...

Try searching for restaurants, hotels, cinemas, universities

#### Near to...

Place, town or postcode





# Sheffield

This Access Guide has been made possible thanks to:



Known the world over as "The Steel City", Sheffield was famed for its industry in the heyday of the 1900's and remains a city of innovation to this day. However, the smoking chimney stacks are no more and instead you'll find a green, modern cityscape set against the stunning backdrop of the Peak District National Park.

The City has a friendly, independent and alternative spirit, alongside a thriving cultural scene boasting award-winning theatre, beer, music, festivals, street art and so much more.











#### AccessAble partners in Sheffield



Meadowhall

Meadowhall Centre, Sheffield, South Yorkshire, S9 1EP

View this organisation



Sheffield Hallam University

City Campus, South Yorkshire, S1 1WB

View this organisation



Sheffield Teaching Hospitals NHS Foundation Trust

South Yorkshire, S10 2JF

View this organisation



The Sheffield College

South Yorkshire, S2 2RL

View this organisation



University of Sheffield

Western Bank, Sheffield, South Yorkshire, S10 2TN

View this organisation

View all Access Guides



Access Guides



Crucible Theatre

55 Norfolk Street, Sheffield, S1 1DA

View this guide



**Endcliffe Park** 

615 Ecclesall Road, Sheffield, S11 8PT

View this guide



Graves Park and Farm

Hemsworth Road, Sheffield, S8 8LJ

View this guide

### Things to do

View all Access Guides



Cafes and Coffee Shops



Hotels and B&Bs



Leisure Centres



Libraries



Parks and Gardens



**Pubs and Bars** 



Restaurants



Sports Grounds and Stadiums



Swimming Pools



**Theatres** 



**Tourist Attractions** 



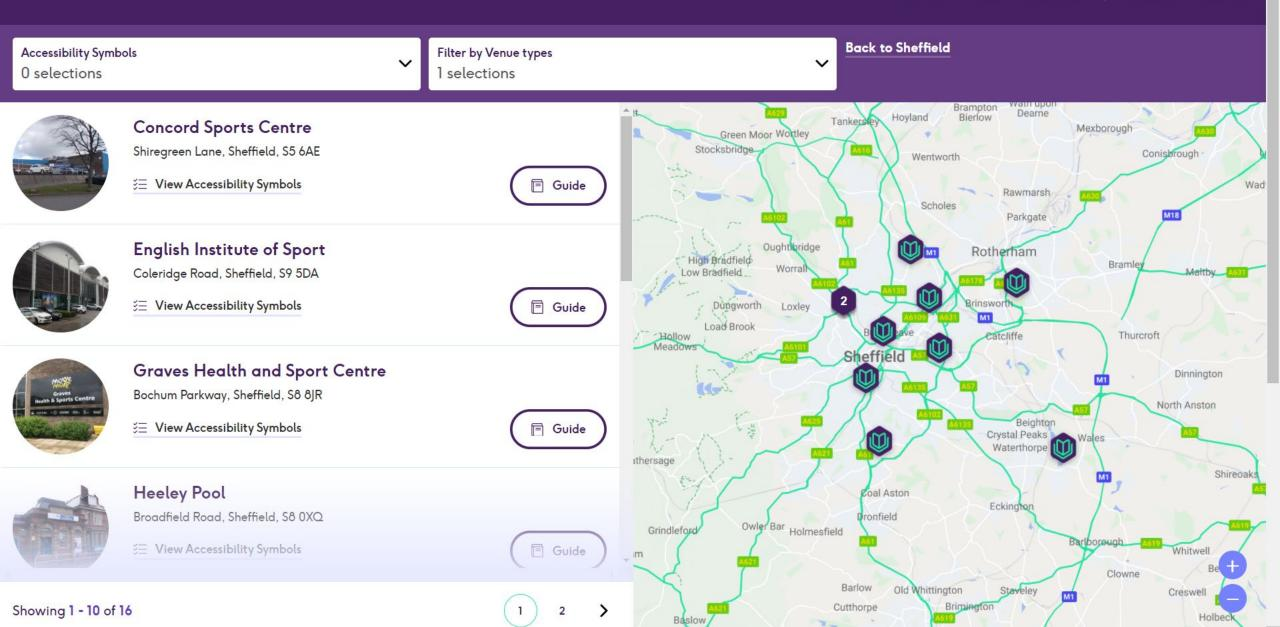
Train Stations

About Blog Contact

Duckmanton

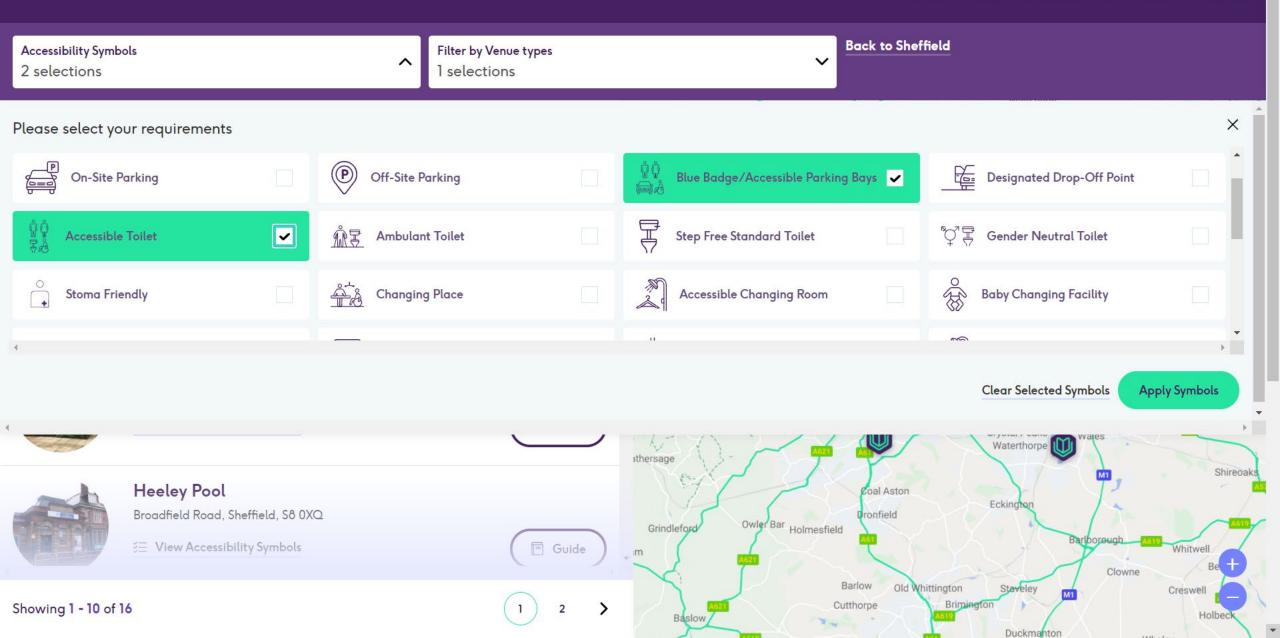
Log in

Sign Up



About Blog Contact

Log in Sign Up





I'm looking for...

Try searching for restaurants, hotels, cinemas, universities

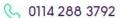
Near to...

Place, town or postcode



## Stocksbridge Community Leisure Centre

Moorland Drive, Stocksbridge, Sheffield, S36 1EG



Send email


Visit website

∀ View Accessibility Symbols





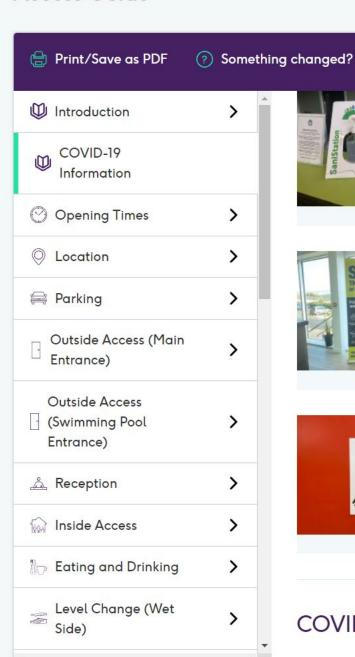


















Search Access Guide



Enter your search term...













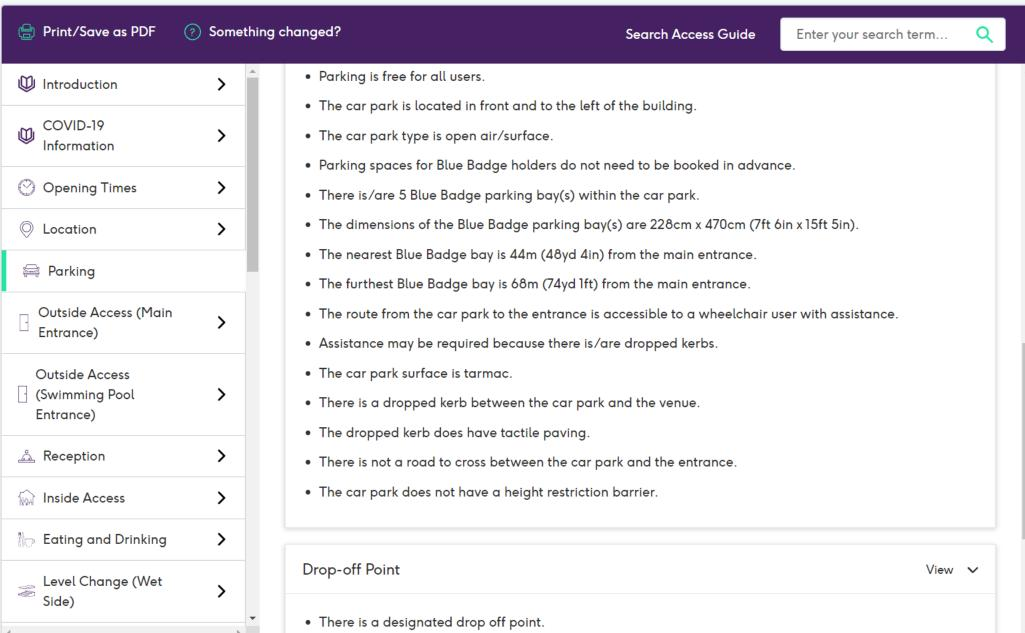
**COVID-19 Information** 



Enter your search term...

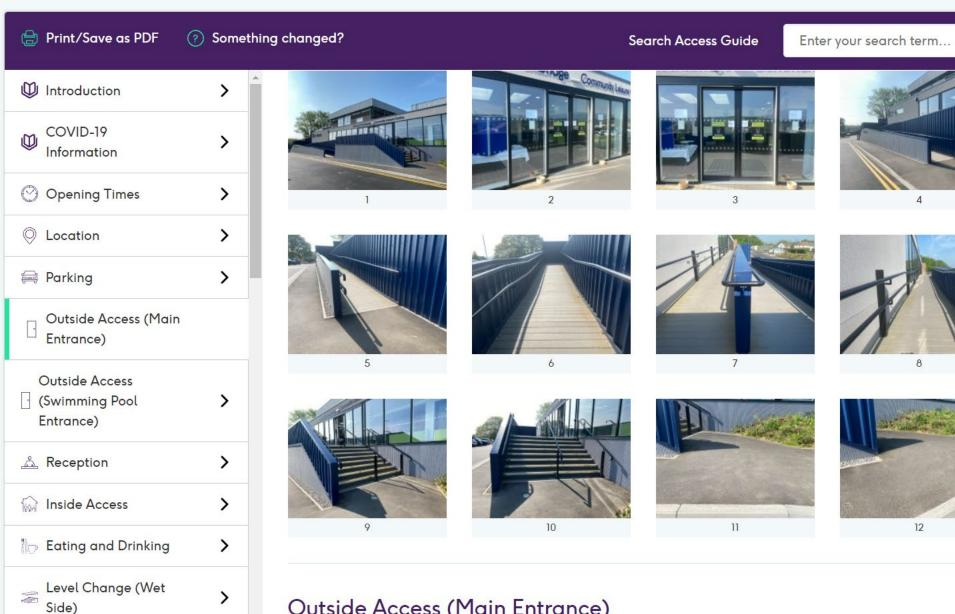




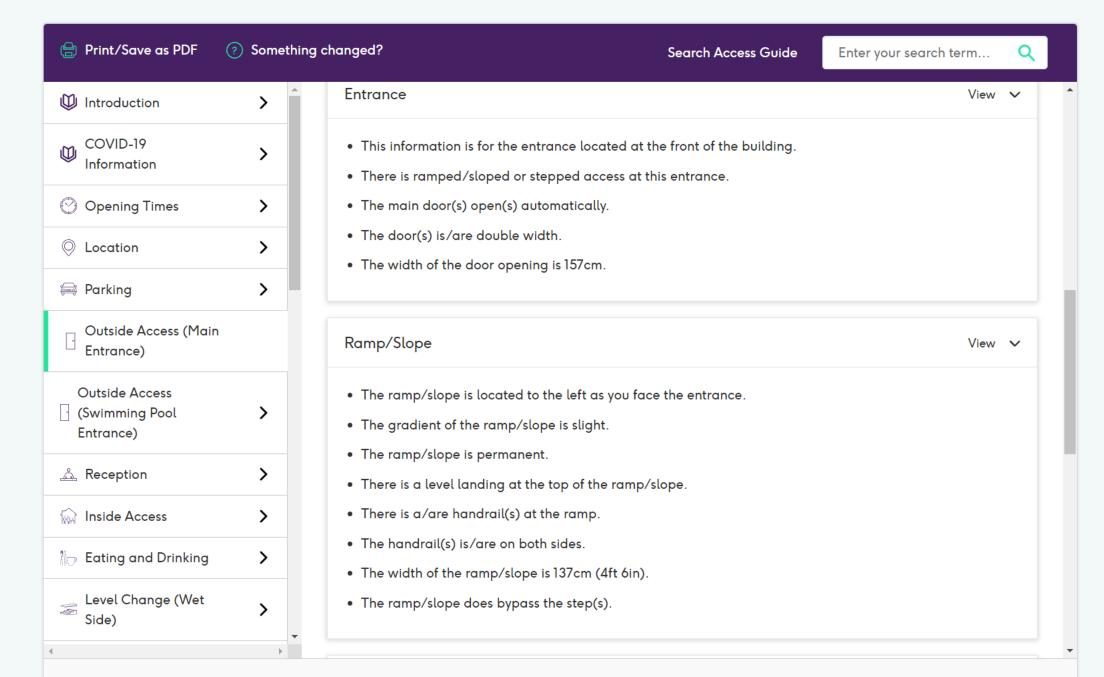


#### Access Guide

12



Outside Access (Main Entrance)





Enter your search term...







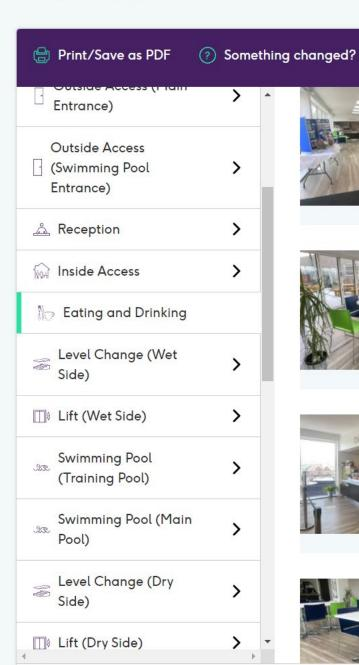


Search Access Guide

#### Reception

- The desk/counter is 3m (3yd 10in) from the main entrance.
- There is level access to the desk/counter from the entrance.
- The desk/counter is high (110cm+).
- The desk/counter has a low (76cm or lower) section.
- The lighting levels are good.
- There is not a hearing assistance system.

#### Access Guide











Search Access Guide



Enter your search term...























Print/Save as PDF

Enter your search term...

#### Eating and Drinking

Something changed?

- The following information is for the café.
- The café is located to the left as you enter via the main entrance.

Search Access Guide

- Full table service is not available.
- Food or drinks are ordered from the service counter.
- Food or drinks can be brought to the table.
- There is not a lowered section at the counter.
- No tables are permanently fixed.
- No chairs are permanently fixed.
- Some chairs have armrests.
- The nearest table is approximately 2m (2yd 7in) from the main entrance.
- The distance between the floor and the lowest table is 55cm (1ft 10in).
- The distance between the floor and the highest table is 111cm (3ft 8in).
- The standard height for tables is 73cm.
- There is ample room for a wheelchair user to manoeuvre.
- Plastic/takeaway cups are not available.
- Plastic/takeaway cutlery is available.
- Drinking straws are available.
- Menus are wall only.

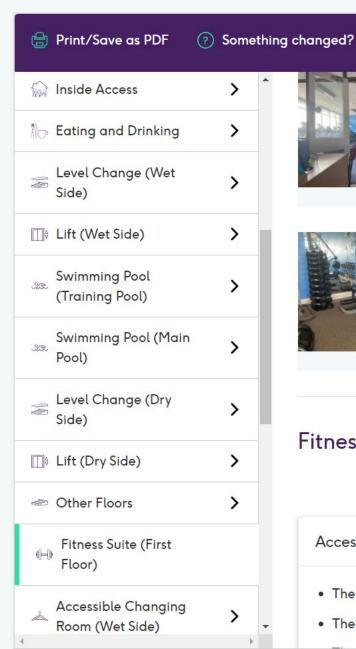
>

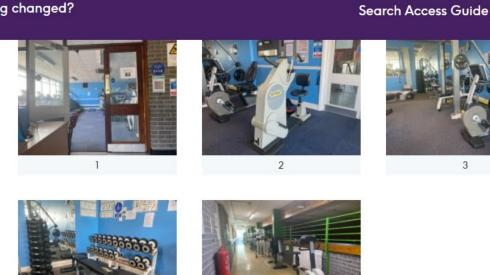




Enter your search term...







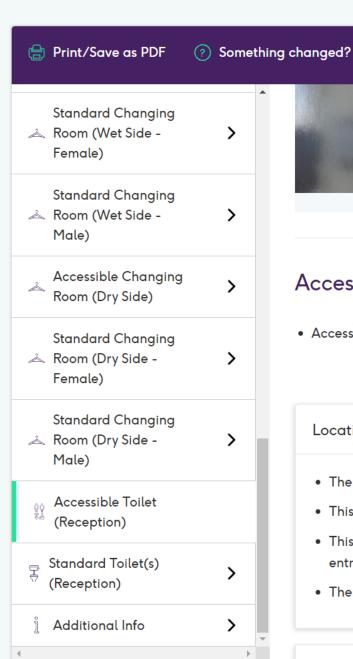
## Fitness Suite (First Floor)

Access to Fitness Suite

View 

The fitness suite is located on the first floor.

The fitness suite is 2m (2yd 7in) from the top of the stairs.





Enter your search term...







Accessible Toilet (Reception)

Accessible toilet facilities are available.

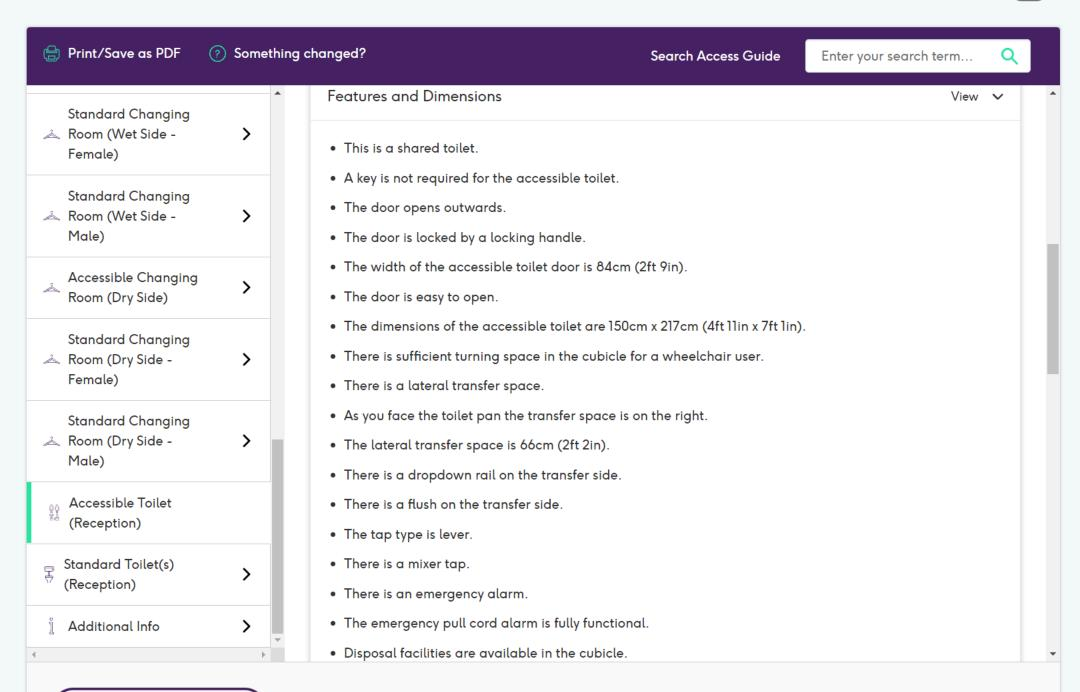
Collapse all Expand all

Location and Access

View 🗸

- There is pictorial signage on or near the toilet door.
- This accessible toilet is approximately 5m (5yd 1ft) from the main entrance.
- This accessible toilet is located on the ground floor of the building, to the right as you enter via the main entrance, in the reception area.
- There is level access to this accessible toilet.







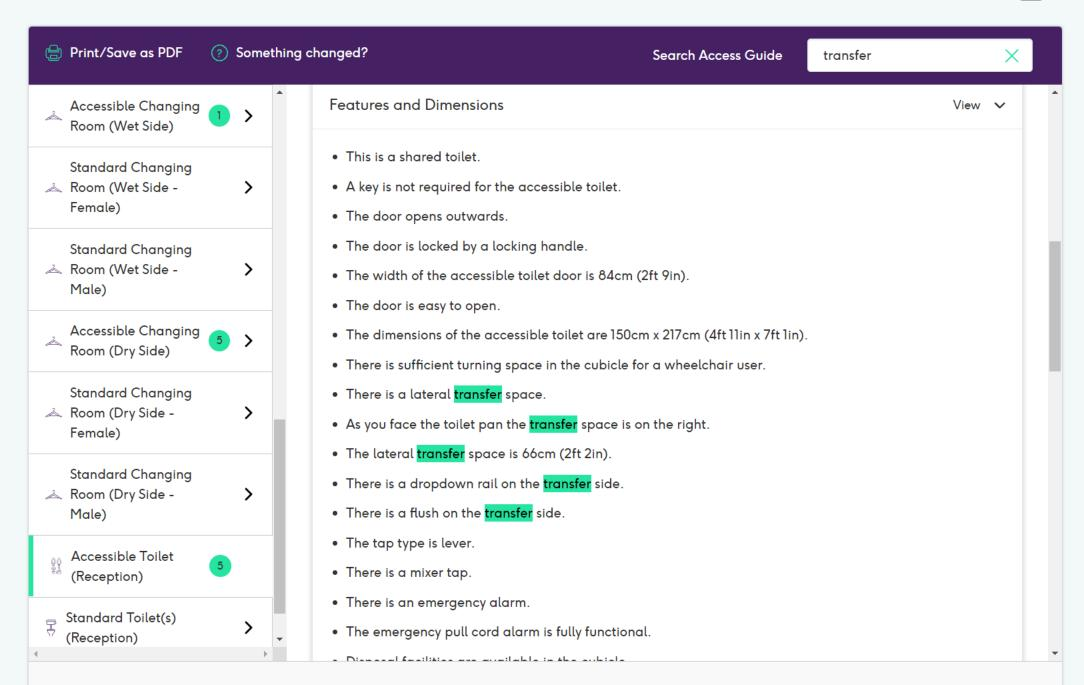


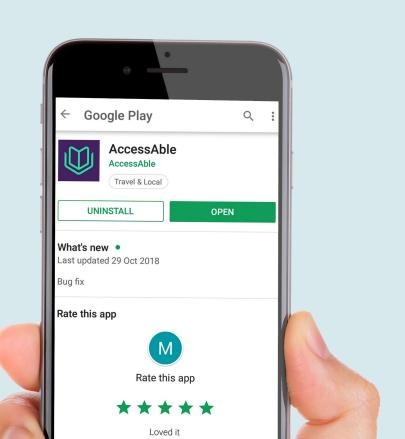












• • • • •

Developer contact

Submit













Select 1

Home

About Us

**Care**Place

Help Guide Autonomy Assessment Portal

Contact News

You are here: Home > Search Results > Heston Library (Hounslow Council)

## Heston Library (Hounslow Council)



#### Description

The Library offers the following loan items and facilities:

#### For Adults

Fiction and non fiction books (also available in large print)

Audio books

Language packs


Reference stock

Recent newspapers and magazines

#### For Children

- Board Books for Babies
- · Early Learning
- Picture Books
- Fairy Tales
- Short Chapter Books Landing Figure







About Blog Contact

My Account

Admin

Log out

#### I'm looking for...

Try searching for restaurants, hotels, cinemas, universities

Near to...

Place, town or postcode

Search

## **Heston Library**

New Heston Road, Hounslow, Middlesex, TW5 0LW

020 8583 5557

M Send email

Visit website

**┊** View Accessibility Symbols













Tickets & offers

Things to do


Accommodation

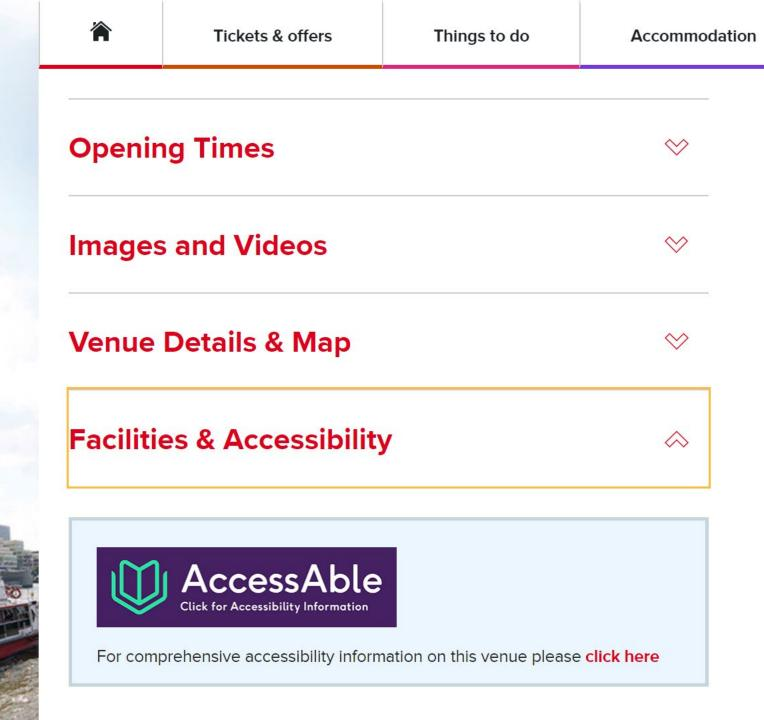
**Traveller information** 

You are here: Home > Things to Do > Sightseeing > London Attraction > Statue & Monument > The Coca-Cola London Eye

## The Coca-Cola London Eye









**Traveller information** 









## Sheffield



www.AccessAble.co.uk









'57% of disabled people said they'd faced discrimination due to poor staff attitudes.'





## E-Learning 'Disability Essentials'

## What is disability?

Disability is a lot more common than most people realise.

When we hear the word disability, we may think about wheelchair users.

There are many wheelchair users in the UK, but the word disability also refers to lots of different impairments.

An impairment is a condition that impacts the body or mind.

Most impairments we cannot even see.



Approximately how many disabled people do you think there are in the UK today? 9 Million 14 Million 6 Million Submit



## E-Learning 'Disability Essentials'

Can you see disability?

Which of these impairments are you able to recognise?

Watch this video to learn what the term disability means to disabled people with a variety of impairments.





- Someone with hearing loss
- A wheelchair user
- Someone with sight loss
- None of these

Submit





'66% of disabled people said they had faced discrimination due to physical access issues.'

#### When Things Change

It's really important to let us know if things change so we can keep your Access Guide up to date.

You can contact us by email somethingchanged@AccessAble.co.uk or give us a call on 01438 842 710.

We appreciate you're busy, so we will call you once a year to run through the Access Guide.

If you've made big changes like a new reception desk, different parking or refurbished a toilet we will send an AccessAble surveyor to survey the changes so we have the most up to date details.



#### **General Tips**



Make sure you include accessibility information on your website.



Invest in disability equality and awareness training for your team.



Ensure that aisles and walkways are kept as clear as possible and consider how someone using a wheelchair, walking sticks or an assistance dog would get around.



Consider providing a seat for people who may find it hard to stand for long periods.



If you have a hearing assistance system (loop or infrared) make sure your team know how to use it and that it is regularly maintained. If you don't have one look at whether this is possible.




If you have stepped access, look at how you can remove or reduce this barrier.



If you have an accessible toilet, consider allowing everyone to use this, not just customers. Also, make sure it is not used for storage.

## **City Wide Overview**





### **Action Plans**

Category

Management



Cost

Low (up to

£500)



Comment

Area


# Bank 1 COMPANY LOGO ce Guidance Ref. Div. 2 2

		V		Best Practice Guidance	v	Guidan	ce Ref	Diagram Ref	Priority	Category	Cost			
Public Transport and Parking	The branch does not have its own car park.		Management should provide clear and accurate pre visit information via webs literature, social media, telecommunications that is easy to access and unders and available in alternative formats, including details of modes of transpor parking, drop off and what level of accessibility to expect on arrival.		mebsites, inderstand insport,	Vol 2 - Ann		uidance	Ref	Dia	gram R	Ref	Priority	
Public Transport and Parking	There is not a designated drop off point.  passengers, entrance to point should		passengers, should be entrance to a building. point should be provid	A designated setting-down point or picking-up point, suitable for disabled ssengers, should be provided on firm and level ground, close to the accessible trance to a building. Its location should be clearly indicated. This setting-down int should be provided in addition to designated accessible parking spaces and taxi waiting zones.		Vol 1		2 - Annex	A c.1	N/A			High	1
Outside Access [Main Entrance]	There is not a canopy which provides we protection at this en	eather	In order to provide shelter for those having to pause before entering a building entrance should incorporate a form of weather protection, such as a canopy recessed entrance, unless freely accessible automatic doors are installed. No of the structure of a canopy should present an obstruction or hazard to people are blind or partially sighted.			Vol 2 -	8.1.3	N/A	Medium	Major Works	£5000) / High (over £5001)		-	
Outside Access [Main Entrance]	The entry push pad or push button is 113cm from floor level.		Manual activation controls for power-operated pedestrian doors should be lot at a height of between 75cm and 100cm from finished floor level. They should be located as close to the door as possible without causing a safety hazard (e.g. collision with people who are blind or partially sighted and wheelchair users) the door opens. Additional activation controls at a lower height that can be useful for people with limits of a wheelchair can be useful for people with limits.			vol 2 - 8.2.3		N/A	Medium	Minor Works	Minor Works Low (up to £500)			
			Area	Comment				Bes	t Prac	tice Gu	idance			₽
	There is a small lip threshold of the entri a height of 2cm or		c Transport and Parking	and the same of th	Management should provide clear and accurate pre visit information via websites, literature, social media, telecommunications that is easy to access and understand and available in alternative formats, including details of modes of transport, parking, drop off and what level of accessibility to expect on arrival.									
Entrance]	31100		c Transport and Parking	There is not a designated drop off point.	A designated setting-down point or picking-up point, suitable for disabled passengers, should be provided on firm and level ground, close to the accessible entrance to a building. Its location should be clearly indicated. This setting-down point should be provided in addition to designated accessible parking spaces and taxi waiting zones.									n



## **Best practice**








# **Best practice**







#### Contact

Anna Nelson

**Chief Executive** 

E: anna.nelson@AccessAble.co.uk

T: 01438 842710

**David Livermore** 

**Director of Business Development** 

E: david.livermore@AccessAble.co.uk

T: 01438 842710

